RIGHT AT HOME

WAR VETERAN STRIKES BIG IN OIL HEARTY SOUPS FOR CHILLY DAYS

# FOR FAYETTE EC MEMBERS COOPERATE DE COOPERATE DE COMPANY 2025

# **The Bears Are Back**

Prepare for sightings and encounters WATERFURNACE UNITS QUALIFY FOR A 30% FEDERAL TAX CREDIT<sup>2</sup>

# **State of Texas**

MONTHLY AVERAGE<sup>1</sup>

for Geothermal Heating & Cooling

# Symphony Insight

# With WaterFurnace, the average Texan pays \$53/mo. to provide heating, cooling and hot water for their home.

WaterFurnace homeowners across the country are reaping the benefits of geothermal heat pumps by utilizing the unlimited reservoir of stored solar energy underground. A WaterFurnace geothermal system taps into this free and renewable resource to provide savings of up to 70% on heating, cooling, and hot water—with a comfort you have to experience to believe. Right now you can save thousands on installation thanks to a 30% federal tax credit<sup>2</sup>. Contact our WaterFurnace Concierges Team to learn more today!



visit waterfurnace.com/TexasPower

WaterFurnace is a registered trademark of WaterFurnace International, Inc. ©2024 WaterFurnace International Inc. 1. 14.5¢ kWh - June 2024 Texa's Monthly Electricity Rate Average | Actual data powered by Symphony 2. ENERGY STAR rated units qualify for 30% through 2032, 26% through 2033 and 22% through 2034

# Texas Coop Power

# January 2025



# 06 Our Nosy New Neighbors

Decades after black bears were forced out of Texas, they're traipsing back and causing a ruckus.

By Pam LeBlanc

#### ON THE COVER A black bear heads toward Chisos Basin in Big Bend National Park. Photo by Jared Markgraf ABOVE Betty McCord Studzinski and her bulldog, Tonka, with their home away from home at Lake Georgetown. Photo by Eric W. Pohl

# Wheel Estate

Wherever you wander, a Texas RV-maker has the rig for your next trip.

By Brandon Weaver



**Co-op News** Information plus energy and safety tips from your cooperative

25

Footnotes in Texas History Striking It Big By Anne R. Keene



**TCP Kitchen** Hearty Soups By Vianney Rodriguez



**Hit the Road** Nuts About Pecans *By Chet Garner* 



Focus on Texas Photo Contest: Parks



**Observations** Miles of Memories *By Lauren Sena* 

CONTENTS

CURRENTS

# Looming Large



THIS MONTH, CHET takes us to the world's largest pecan, in Seguin (see Page 30). Other attractions in Texas lay claim to being the world's largest because, you know, everything's bigger .... These include the world's largest:

Patio chair, in Dallas Roadrunner, Fort Stockton Rattlesnake, Freer Caterpillar, Italy Watermelon, Luling Muleshoe, Muleshoe Jackrabbit, Ralls



# Contests and More

## ENTER CONTESTS AT TEXASCOOPPOWER.COM



FOCUS ON TEXAS PHOTOS Patterns

#### **RECOMMENDED READING**

Download our issue from January 2005 and learn about Gainesville's quirky circus history. Find it at TexasCoopPower.com/ magazine-archives. "Kindness and consideration of somebody besides yourself keeps you feeling young."

-BETTY WHITE

# FINISH THIS SENTENCE The best year of my life was ...

Tell us how you would finish that sentence. Email your short responses to letters@TexasCoopPower.com or comment on our Facebook post. Include your co-op and town.

Here are some of the responses to our November prompt: **Snakes are ...** 

Misunderstood. JAMES KLEIN FARMERS EC EAST TAWAKONI

AST TAWAKONI

Frightfully fascinating. TAMMY TEMPLIN PEDERNALES EC AUSTIN

Nope ropes. SUSAN ALLEN LITTLEFIELD VIA FACEBOOK

Better seen than felt. LORI GUSTAVSSON HAMILTON COUNTY EC GOLDTHWAITE

Lovely to look at, tempting to hold, but if you are bitten, you might not grow old.

CHEROKEE COUNTY EC JACKSONVILLE

Visit our website to see more responses.



# RUSSELLA. GRAVES

## A Smart Pet

I had a corn snake pet I adopted [*A Good Snake*, November 2024]. He lived for about 16 years. Junior loved humans but did not trust my two cats. Smart dude.

Diane Cabiness MidSouth EC Montgomery

#### **Interpreting Maps**

I know very little Spanish. I enjoyed the article [*Found in Translation*, November 2024]. I knew some of the names in English. It caused me to think of two towns with Spanish names. One is Cuero, which means leather. The other is Port Lavaca. *Vaca* means cow.

Ron Tietz Medina EC San Antonio

#### A Memory Burns Brightly

Raised on a farm in Wilson County, Kansas, I remember well when the area received electricity in the early 1940s



evening, the neighborhood was aglow as most had their yard lights on. The first appliance my parents purchased was a refrigerator, replacing the kerosene-powered one. Thanks to the Rural Electrification

[In the Beginning, August 2024]. That

NOVEMBER 2024 A Good Snake

"Hopefully a few snakes will live on because of this, and

members of our wildlife

community."

MELINA BAKER CHEROKEE COUNTY EC

RUSK

folks will start to understand

better that snakes are valuable

Administration, those lights continue to burn brightly in my memory 80 years later.

Dick Stanley Farmers EC Greenville

#### **Kindness in Kerrville**

Folks who move to Kerrville, over time, become Kerrverts [*Vegan Panhandlers*, July 2024]. Nothing perverted is meant by it; it's more about conversion.

In my case, it had to do with shedding a sort of crust acquired living my first few decades of life in a major metro area (Houston). A few years after moving to Kerrville, its pervasive aura of authentic kindliness and old-fashioned neighborliness softened my somewhat city-hardened exterior.

Kristin Mudry Bandera EC Kerrville

# **UP** WRITE TO US

letters@TexasCoopPower.com

Editor, Texas Co-op Power 1122 Colorado St., 24th Floor Austin, TX 78701

**Please include** your electric co-op and town. Letters may be edited for clarity and length.

🔞 🖸 🕲 🖗 Texas Co-op Power

#### TEXAS ELECTRIC COOPERATIVES BOARD OF DIRECTORS

Chair Avan Irani, Robstown Vice Chair Bryan Wood, San Augustine Secretary-Treasurer Cameron Smallwood, Burleson

Board Members Dale Ancell, Lubbock Matt Bentke, Bastrop • Kerry Kelton, Navasota • Mark McClain, Roby

#### PRESIDENT/CEO Mike Williams, Austin COMMUNICATIONS & MEMBER

SERVICES COMMITTEE Mike Ables, Bellville • Kathi Calvert, Crockett Marty Haught, Burleson • Tachi Hinojosa, Fredericksburg • Gary Miller, Bryan Zac Perkins, Hooker, Oklahoma • Bryan Story, Blossom • Buff Whitten, Eldorado

MAGAZINE STAFF

Vice President, Communications & Member Services Martin Bevins Editor Chris Burrows

Associate Editor Tom Widlowski Production Manager Karen Nejtek Creative Manager Andy Doughty Advertising Manager Elaine Sproull Communications Specialist Samantha Bryant Digital Media Specialist Caytlyn Calhoun Senior Designer Stacy Coale

Assistant Production Manager Alex Dal Santo Print Production Specialist Grace Fultz Food Editor Vianney Rodriguez Communications Specialist Erin Sinclair Communications Specialist Claire Stevens Proofreader Louie Bond

TEXAS CO-OP POWER Volume 81, Number 7 (USPS 540-560). Texas Co-op Power is published monthly by Texas Electric Cooperatives. Periodical postage paid at Austin, TX, and at additional offices. TEC is the statewide association representing 76 electric cooperatives. Texas Co-op Power's website is TexasCoopPower.com. Call (512) 454-0311 or email editor@ TexasCoopPower.com. SUBSCRIPTIONS Subscription price is \$5.11 per year for individual members of subscribing cooperatives and is paid from equity accruing to the member. If you are not a member of a subscribing cooperative, you can purchase an annual subscription at the nonmember rate of \$7.50. Co-op Power: [UaPS and address changes to Texas Co-op Power (USPS 540-560), 1122 Colorado St., 24th Floor, Austin, TX 78701. Please enclose label from this copy of Texas Co-op Power showing old address and key numbers.

ADVERTISING Contact Elaine Sproull at (512) 486-6251 or esproull@texas-ec.org for information about purchasing display ad space in *Texas Co-op Power* and/or in our 26 sister publications in other states. Advertisements in *Texas Co-op Power* are paid solicitations. The publisher neither endorses nor guarantees in any manner any product or company included in this publication.

COPYRIGHT All content © 2025 Texas Electric Cooperatives Inc. All rights reserved. Reproduction of this issue or any portion of it is expressly prohibited without written permission. Willie Wiredhand © 2025 National Rural Electric Cooperative Association.





#### BY PAM LEBLANC

Decades after bears were forced out of West Texas, they're traipsing back and causing a ruckus

n 1994, when Alida Lorio and her husband moved to the quirky Terlingua Ranch development north of Study Butte, where off-the-grid shacks sprout alongside hipster hideouts in the desert of far West Texas, they never expected they'd be living among black bears.

That changed in 2022, when several of the large, furry omnivores began ambling through their 110-acre, cactusdotted backyard and diving for greasy pizza boxes in a dumpster.

"It's like Terlingua Ranch just got invaded by bears," Lorio says. "We have an arroyo right behind our house, and they were using that as a highway."

Lorio reported the animals to Texas Parks and Wildlife Department officials who connected her with researchers at the Borderlands Research Institute at Sul Ross State University, up the road in Alpine. They set up traps and collared some of the animals as part of an ongoing, multiyear project to learn more about their movements.

Bears, they've discovered, are making a comeback in Texas. And as the animals expand their territory beyond just West Texas, it's time for Texans to prepare to live alongside them.

## **HOMEWARD BOUND**

Black bears once roamed across much of Texas, from the Big Bend to the Pineywoods, the Panhandle to the

Rio Grande, but habitat loss and overhunting—along with ranchers who killed them over fears for their livestock decimated their population. By the 1950s, they had been extirpated from the state.

A remnant population survived in the remote mountains of northern Mexico, though, and began to rebound. In the late 1980s, a few bears wandered across the Rio Grande and into Big Bend National Park. Now they've been spotted outside the park's gates, along the Rio Grande and even as far as the Hill Country.

"A lot of that is due to the protected landscape, restrictions on hunting bears in Texas and most importantly, a change in people's attitudes in the last 50 years," says Matthew Hewitt, a wildlife research assistant who works on the Borderlands Research Institute's black bear project.

The influx of the animals indicates improving habitat, but it also means an increased likelihood that humans will cross paths with bears, who are drawn to garbage, outdoor grills, deer feeders and pet food.

And that sometimes leads to conflict.

"Human-bear interactions are going to start becoming more common as bears continue to recolonize," Hewitt says. "We're working to get Texans in general to realize bears are a real thing and they do exist here."

In 2020, someone shot and killed a bear that roamed into a Del Rio neighborhood. In 2022, a bear nicknamed Oscar



A black bear, seemingly unconcerned about a nearby photographer, feasts on prickly pear tunas just off the road in Big Bend National Park.







ABOVE A mama and her three cubs meander along Chisos Basin Road on the way into the Chisos Mountains.

BELOW Matthew Hewitt of the Borderlands Research Institute collects vitals and records the condition of a creature's mighty paws.





began hanging around a dumpster outside a barbecue restaurant in Terlingua. The animals have popped up in Laredo, the Davis Mountains and Guadalupe Mountains National Park, too, and last September, TPWD officials trapped and relocated a bear on the outskirts of Uvalde, 85 miles west of San Antonio.

Three years ago, Melanie Kaihani noticed a bear on the 243 acres of land she'd just purchased near Sanderson, southeast of Fort Stockton. She set up a wildlife camera and struck gold: a bevy of bears cavorting beneath a deer feeder and climbing a salt lick to take a dip in the water tank she constructed for wildlife. (You can watch their antics on Instagram at @bigbendcountry.)

"With their size and teeth and claws, you'd expect them to be really intimidating creatures, but they're really just big, goofy raccoons," says Kaihani. She notified researchers, who advised her to quit filling the deer feeder. "If they had opposable thumbs, they'd rule the world."

For now, no one really knows how many black bears live in Texas, where they're still considered threatened and hunting them is banned. "More than a dozen, less than a thousand," Hewitt says. "Possibly a couple hundred."

Researchers want to know more about the bears which have ears shaped like castanets; oval paws with candy corn-sized claws; eyes the size of a quarter; and a distinctive, musky odor—so they're fitting them with collars to track their movements.

Their diet includes mostly plants: prickly pear tunas, acorns, wild persimmons, berries and seeds from piñon pine cones. They also eat insects and roadkill, and researchers in Texas have documented one incident of true predation (a javelina). Full-grown males typically weigh up to 300 pounds.

# **BEARS WILL BE BEARS**

Twice a year, in the spring and fall, Hewitt and others from the Borderlands Research Institute load baked goods and fruit into live traps they set on land where bears have been reported.

"We have learned that bears sure do like doughnuts," Hewitt says.

When the trapdoor shuts behind a bear, the researchers get a text alert on their phones. Someone is always within a 90-minute drive.

"If a trap goes off, it's boots on ground," Hewitt says.



- Never feed or approach bears.
- Secure food, garbage and recycling.
- Remove bird feeders when bears are active.
- Never leave pet food outdoors.
- Clean and store grills and smokers.
- Alert neighbors to bear activity.



"We jump out of bed, drop what we're doing and drive out to the trap site."

The researchers use a dart gun or jab stick to anesthetize the bear. Once it's unconscious, they check its vitals; gather biometric data; attach tracking tags; and take hair, blood and tissue samples. Finally, they attach a rubber collar equipped with a transmitter and battery pack so they can follow the animal's movements.

So far, they've collared about 30 bears, including five on Kaihani's land near Sanderson and a couple on Lorio's property in Terlingua Ranch.

"We have been extremely surprised by the sheer size of the area these animals are using," Hewitt says. "We've seen some 80-mile movements from Terlingua Ranch down into Mexico."

Another surprise? The bears are apparently thriving in the harsh, prickly environment of West Texas.

That's why Borderlands researchers and scientists with TPWD want to educate the public on how they can safely coexist with the animals.

"Bears get into problems when there's food involved," Hewitt says. "Outside that, they're good at keeping to themselves."

By removing food that attracts bears, storing grills where bears can't access them and installing bear-safe dumpsters, people can lessen the odds of a problem, Hewitt says.

If you do encounter a black bear, remember that it's likely

to scamper off if threatened or scared. Stay at least 100 yards away, and if you accidentally find yourself in close proximity to one, continue facing it and back away slowly. Bear spray is a good tool if a bear acts aggressively.

Also, consider yourself lucky.

"Take a second to marvel at a cool critter in a cool place," Hewitt says.

# **OH, BOTHER**

Back at Terlingua Ranch, Lorio and her husband say they're learning to coexist with their new neighbors.

"William and I are adaptive, and we figure the bears were here first," she says. "So we just made some adjustments on how we dealt with garbage."

They now store trash indoors. They rinse out pet food and other food containers to eliminate odor, and they put chicken bones in the freezer until trash pickup day. Bear-proof dumpsters have been installed in the rural neighborhood too.

Although not all her neighbors appreciate the bears as much as the Lorios do, Alida says she enjoys observing them.

"A lion is kind of regal, but bears look like you'd want to go have a beer with them," she says. "The rare times that you do see them, it's like a gift from Mother Nature."



1

Casta

Wherever you wander, a Texas RV-maker has the rig for your next trip

# ESTATE

#### BY BRANDON WEAVER

# IN THE SUMMER

McCord Studzinski caravanned to Alaska from her home in Georgetown, north of Austin, with 12 other RVers. The majority made the trek in large 45-foot motor homes, but her recreational vehicle was the smallest of the bunch: a 17-foot Texas-made travel trailer perfect for her and Tonka, her bulldog.

of 2023. Betty

"They were breaking down here and there," says Studzinski, 78. "We had no issues at all." She and Tonka covered 11,000 miles on that trip. Her favorite part was the wildlife. "They were everywhere," she says. "And the scenery was just breathtaking."

Studzinski has seen 49 states and many national parks with her Casita trailer in tow and has no plans to slow down. This year, she's planning a trip to Maine and the Maritime Provinces of Canada.

Texas was the top destination for shipments of new RVs in 2023, according to the RV Industry Association, but our state also produces its very own travel rigs. Casita, Capri Camper and Sportsmobile are niche manufacturers compared to the corporate behemoths, and each of these companies has a wait-list for every RV that they build right here in Texas. The folks who buy these vehicles are loyal, and for them, it means buying into an ethos of community, since they don't have to go through a dealership.

Each of the companies' RVs take unique forms. Sportsmobile's converted vans are like turtle shells—you live and drive in your home. Casita makes small, fiberglass egg-shaped trailers that you tote behind you. And Capri makes the classic truck camper for pickups.

An RVIA study found that RV ownership has increased 62% over the past 20 years, with nearly a quarter of owners aged 18–34. These are a few of the intrepid travelers who love their Texas-built homes on wheels.

Betty McCord Studzinski loves her Casita Spirit Deluxe camper. "I hardly ever go back to a place I've been before," she says.



# TOP

**LARRY PANCAKE IS** a professional saddle bronc rider and music and rodeo promoter from Amarillo.

"I started rodeoing when I was 12," he says. "My seventh grade PE teacher taught me to rope." The Capri camper is a mainstay for professional cowboys like him. The campers are so iconic in Western culture, several have been featured in the TV series *Yellowstone*.

And they've been custom-made in Texas since 1969. In 2003, the company set up manufacturing in the tiny town of Bluff Dale, southwest of Fort Worth. They offer four models to top every size of pickup, with retro styling on the outside and modern amenities inside.

Pancake has owned four Capri campers, and his current one sits atop a 1997 Freightliner chassis. He spends about 150 days a year in it, hunting elk in New Mexico, riding broncs and promoting events across the U.S. The interior is decorated with a neon flamingo and a Welcome to Las Vegas sign.

"Anytime I leave the house, I'm in my Capri. I don't rent hotel rooms," Pancake says. "I like having my own space."

His favorite feature is his Capri's blackout shades that keep the interior completely dark in the daytime and under streetlamps. At big rodeos, there are sometimes hours between rotations. "I can watch a movie or take a nap," Pancake says. "The blackout shades are huge."

He also had Capri build a dream rig from his childhood rodeo days. The Bronc Stomper is a 1977 Chevrolet C20 Camper Special with a Capri camper on it. It's a show truck he uses to promote his National Finals Rodeo events in Las Vegas.

"When I was a kid growing up in the '70s, you had made it big time if you had a Chevy Camper Special with a Capri camper on it," Pancake says. "You either pulled horses with it or rode bulls. That's what the elite rodeo rig was."





Larry Pancake, a professional saddle bronc rider, calls his outfit, made by Capri Camper, the Bronc Stomper. He also outfitted a Freightliner with a Capri camper, and he uses the big rig to haul his smaller truck.

# TOTE

**STUDZINSKI, THE AVID** RVer from Georgetown, has owned just about every type of home on wheels—from a pop-up tent trailer to a massive motor home.

"I never could find the right size for me," Studzinski says. "I thought being a single female, traveling alone, with just a dog, I needed an engine-driven vehicle." That way if she felt unsafe camping, she could go from her bed to the driver's seat without exiting the rig.

Studzinski likes to boondock (camp off-grid, without hookups), but when all you have is one vehicle, you're likely to lose your spot if you leave briefly and drive to a trailhead or into town. So she started looking at trailers and settled on Casita.

The tough little fiberglass trailers have been built in



# TURTLE

**CHARLES BORSKEY SET** up shop in El Paso in 1961, converting Volkswagen and Ford vans. In the following decades, his company added innovations like "penthouse" tops (expandable roofs for sleeping) and four-wheel-drive conversions. In 1984, Borskey moved Sportsmobile to Austin.

I built my first van in 2005 with Sportsmobile, a fourwheel-drive Ford Econoline. The interior was sparse, with a compact cabinet, microwave, TV and a small "garage" area in the back for my mountain bike.

These days, the company offers standardized floor plans but also has an infinite selection of custom options to build your Goldilocks van. I chose the minimalist approach and christened my go-anywhere machine the Travel-All.

My first excursion was a shakedown trip to the Big Bend. The penthouse top, which raises above the van's roof, withstood a blustery windstorm in Terlingua, and the fourwheel-drive chassis had no problem navigating the rough and rocky Black Gap Road in the backcountry of Big Bend National Park.

I deemed the Travel-All ready for a remote expedition in Colorado and drove it deep into the Rio Grande National Forest, inching down an impossibly steep Jeep trail to a The author and his camper outfitted by Sportsmobile. It eats highway miles the way he eats breakfast tacos—with glee and fervor.

campsite along the rushing headwaters of the Rio Grande. I spent four glorious days in absolute solitude next to a Texas river born in Colorado.

I quickly outgrew the Travel-All's sparse interior, so back to Sportsmobile I went.

In 2007, a few years after Mercedes-Benz introduced their sleek Sprinter van to the American market, I ordered one from Sportsmobile, one of the first certified outfitters in the U.S., and christened it Bruce. Unlike the Travel-All, it ate highway miles like I consume breakfast tacos—with glee and fervor.

I drove it all over the Western states, from Carmel-bythe-Sea, on the coast of central California, to the Grand Canyon, where my wife and I honeymooned in it with our trusty beagle, Pizza. In the 2000s, the Mercedes Sprinter van was uncommon, but now they're ubiquitous. Ford and Dodge offer their own Euro-styled vans, and Sportsmobile does conversions on those as well out of their facility in North Austin.

Texas since 1983. Their current manufacturing plant is in Rice, south of Dallas, where they produce five models that are 17 feet long. The molded two-piece fiberglass design is built more like a boat than an RV. When a hailstorm damaged Studzinski's home, her Casita, which sits uncovered outside, sustained no damage.

She purchased her Spirit Deluxe model in 2019 and had it outfitted with 325 watts of rooftop solar panels and four 100amp-hour batteries. She bought a Subaru and promptly loaded up Tonka and went to Big Bend National Park, where she camped in the Chisos Basin campground.

The sites are small, but her little fiberglass "egg" fit perfectly, and with all her solar power, she could run her fridge with ease. Finding her perfect RV has fueled more wanderlust for Studzinski.

"I hardly ever go back to a place I've been before," she says. "There are so many other places on my list that I want to see."



Studzinski's compact camper includes rooftop solar panels and four 100-amp-hour batteries.

# A Time of Porpoise

Amemorable beach moment: You're basking in the warm sun, toes in the sand, letting the gentle turn of the foam-capped waves lull you into a state of complete relaxation. As your eyes scan the endless horizon of blue on blue, you're rewarded with a school of dolphins making their way across the sea.

Why not re-create that special moment with our Balinese Dolphin Pendant? We've captured two dolphins midjump in sterling silver crafted in the Balinese style. Tucked between these beloved sea mammals is a full carat of shimmering blue topaz. Made by some of Indonesia's finest artisans, this pendant is an absolute steal at JUST \$29! That's what we call our Stauer **IMPOSSIBLE PRICE!** 

Satisfaction guaranteed or your money back. Enjoy the Balinese Dolphin Pendant for 30 days. If it doesn't pass the test swimmingly, send it back for a full refund of the item price.

Limited reserves. Call today! This offer is limited to the first 1,900 responders to this ad!

## **Jewelry Specifications:**

### • Made in Indonesia

• Blue topaz and .925 sterling silver

Balinese Dolphin Pendant (1 carat) \$299 \$29\* Save \$270

\*Special price only for customers using the offer code.

# 1-800-333-2045 Your Insider Offer Code: DNP281-01

Chain sold separately.

Stauer, 14091 Southcross Drive W., Dept. DNP281-01, Burnsville, MN 55337 | www.stauer.com

#### Stauer AFFORD THE EXTRAORDINARY<sup>®</sup>

# STILL THE TRACTOR PACKAGE LEADER $\star$





#### **DELIVERY AVAILABLE**



#### New MF 1723E & 1725M Sub Compact **Tractor Packages**

23HP and 25HP Diesel, 4x4, ROPS. Hvdro Auto Transmission. Cruise, R4 Tires, Quick Attach Loaders & Buckets Option: Backhoe Package

AS LOW AS

#### \$239 Per Month 0 Down 0% Interest for 84 Months WAC

## New MF 2850E & 2860E Tractor Packages

50HP & 60HP Diesel. 4x4. Shuttle Transmissions, R4 Tires, ROPS, Quick Attach Front End Loaders & Buckets Rear Hydraulic Remotes **Option: Hydro Transmission** 

AS LOW AS \$539 Per Month 0 Down, 0% Interest for 72 Months WAC



Pkg\_includes 5' Box Blade and Cutter





# 936-967-0011 • Text 713-899-7976 After Hours • fostersworknplay.com

3601 US Hwy 190 W • Livingston, Texas 77351 • sales@fostersworknplay.com All horsepowers listed are approximate engine horsepower ratings from manufacturer. Prices and payments approximate with approved credit by AGCO Finance. 0% Interest Rates may be blended slightly because of implements other than MF Brand. All prices and payments may not include freight, set up, insurance or delivery if applicable

New MF 1835E **Tractor Package** 

35HP Diesel, 4x4, Shuttle Transmission, ROPS, Quick Attach Front End Loader & Bucket Options: 25 HP and 40 HP Models, Hydro Transmission

# AS LOW AS \$339 Per Month

0 Down, 0% Interest for 84 Months WAC

#### New MF 2860M Deluxe Cab Tractor Package

60HP Diesel, 4x4, Hydraulic Power Shuttle Transmission, 1 Set of Hydraulic Remotes. R4 Tires. Quick Attach Front End Loader & Bucket, Front Fenders, AC, Heat & Stereo Ready Cab

#### AS LOW AS \$815 Per Month

0 Down, 0% Interest for 72 months WAC





# CRUISE THE SOUTHEAST

Smooth Waters, Southern Charm

# SOUTHEAST SEA ISLANDS

On this enchanting 9-day cruise from Charleston to Amelia Island, experience the charm and hospitality of the South. In the comfort of our modern fleet, travel to some of the most beautiful historic cities in America. The fascinating sites you visit, the warm people you meet, and the delectable cuisine you taste, come together for an unforgettable journey.

Small Ship Cruising Done Perfectly®









MESSAGE FROM GENERAL MANAGER

DOUG LAMBERT

# We're Enhancing Service and Communications

I AM PLEASED TO inform you that Fayette Electric Cooperative has implemented several important changes behind the scenes to enhance the service we provide to you, our members. One of the key improvements is our new outage map, which is now available on our website, fayette.coop.

This tool allows you to view your location in relation to known outages by simply entering your address. Outages are displayed as colored circles, with each color representing a different number of affected meters. Clicking on a colored icon will display specific details about that outage.

As we gather information about each outage, we will post updates to keep you informed about the progress of our restoration efforts. By clicking the three horizontal lines at the top right of the map, you can access a summary showing the total number of active outages, members affected and the total membership within Fayette EC's service area.

This map offers members an easy and convenient way to get outage information online, eliminating the need to wait on hold for a customer service representative or dispatcher. Members can confirm whether the co-op is aware of their outage with just a click.

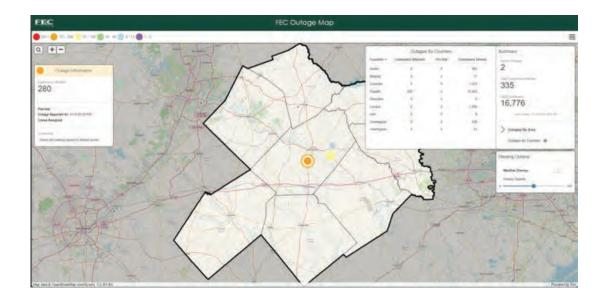
In addition to this, we have made significant upgrades to our customer service processes. While we previously took power outage calls between 7 a.m. and 5 p.m. and relied on an answering service after hours, we have now hired full-time system operators who are ready to assist with service interruptions 24/7. This change allows us to respond to your needs at any time, day or night, ensuring a more seamless and efficient process.

We encourage our members to visit our website and download the SmartHub app, a convenient tool designed to enhance your experience with Fayette EC. Through SmartHub, you can sign up for outage notifications, view and pay your bill, monitor your energy usage down to the hour, and report outages electronically.

This app is just one of the many ways we're working to keep you informed and engaged as we modernize our communications and service offerings.

Our priority is to streamline operations so that we can restore power as quickly and safely as possible. While we cannot prevent every power outage, we want to assure you that we're constantly working to improve our systems and be there for you whenever an interruption occurs.

Thank you for your continued trust and support as we work to better serve you. ■





# Why Electric Co-ops Replace Utility Poles

**YOU PROBABLY DON'T** pay much attention to the utility poles throughout Fayette Electric Cooperative's service territory, but did you know they're the backbone of our distribution network?

Strong, sturdy poles ensure a reliable electrical system, which is why we routinely inspect the poles on our lines. Throughout the year, our crews check for decay caused by exposure to the elements. They know which poles are oldest and conduct inspections through a rotational process. Typically, a standard wooden distribution pole is expected to last more than 50 years.

Occasionally, poles need to be replaced for reasons besides decay and old age. Weather disasters, power line relocation and car crashes are potential causes for immediate replacement.

When possible, Fayette EC communicates when and where pole replacements will take place so you stay informed of where crews will be working.

Here's a quick breakdown of how crews replace a utility pole.

Crews will start the process by digging a hole, typically next to the pole being replaced. The depth of the hole must be 15% of the new pole's height.

Next, the new pole must be fitted with bolts, cross arms, insulators, ground wires and arm braces—all of the necessary hardware for delivering safe, reliable electricity. Then crews safely detach the power lines from the old pole. The new pole is then raised and guided carefully into position, and the lines are attached, leaving the new pole to do its job.

So the next time you come across a Fayette EC crew replacing a pole, use caution and know that this process ensures a more reliable electric system for you, our members.

# Fayette Electric Cooperative

Your Touchstone Energy' Cooperative 💉

#### CONTACT US

2111 N. Von Minden Rd. P.O. Box 490 La Grange, TX 78945 Local (979) 968-3181 Toll-Free 1-866-968-3181 Email electric@fayette.coop Web fayette.coop

#### Your Board of Directors

Joseph D. Kruppa, President Gale Lincke, Vice President Bill Briscoe, Secretary-Treasurer David Lehmann David A. Stancik Leo C. Henke James A. Anderle

Your General Manager Doug Lambert

# 24/7 Outage Hotline Numbers

For information and to report outages, please contact us.

LOCAL (979) 968-3181

TOLL-FREE 1-866-968-3181

#### ABOUT FAYETTE EC

FEC serves Austin, Bastrop, Colorado, Fayette, Lavaca, Lee and Washington counties.

#### CONVENIENT PAYMENT OPTIONS

- Pay by Bank Draft
- Pay Online Using SmartHub
- Pay by Phone at 844-971-1048
- Pay in Person
- Pay by Credit Card Draft
- Pay by Mail

#### **TEXAS CO-OP POWER**

Fayette EC provides *Texas Co-op Power* and TexasCoopPower.com to give you information about events, safety, special programs and other activities of your cooperative. If you have any comments or suggestions, please contact the co-op office.

VISIT US ONLINE fayette.coop





# **Celebrate, Cook and Save**

**DID YOU KNOW** January is National Slow Cooking Month? You can celebrate by preparing a meal in a slow cooker and save money in the process.

Ever since slow cookers were introduced in the 1950s and then popularized in the 1970s as Crock-Pots, they have been celebrated as savers of time and electricity. Plus, their meals are nutritious because they're cooked at low temperatures for long periods, allowing fresh meats and vegetables to retain their natural juices.

Here are five reasons to dust off your slow cooker this month and use it to make soups, stews and family meals.

Although it takes all day for a slow cooker to cook a meal, you don't have to do anything except toss in the ingredients and turn it on at the appropriate level of heat. Once you prep the pot, you can walk away until the food is done.

An electric slow cooker uses less energy than a conventional oven. Use one in the winter to create hot, hearty meals. Later in the year, when it's warm outside, use it instead of the stove or oven to keep your kitchen cooler while you cook.

A slow cooker meal requires little cleanup—especially if you use a disposable liner.

When you're invited to a potluck supper, prepare your contribution in the slow cooker. Once the food is ready, leave it in the pot, let the outside cool enough to handle, and bring the whole thing to the party.

You'll eat fewer processed foods if you get used to cooking with a slow cooker. That means you'll eat less salt, fat and calories.

Here are two slow cooker recipes to get your celebration started.

### Pork Shoulder Roast

2–3 pound pork shoulder roast 1⁄2 cup cinnamon applesauce 1 sweet onion, sliced 2 generous splashes teriyaki sauce

**1.** Apply cooking spray inside a slow cooker, or use a liner.

**2.** Place pork shoulder in slow cooker and top with cinnamon applesauce, onion slices and teriyaki sauce.

**3.** Cook 1 hour on high heat, then reduce heat to low and continue cooking another 4–5 hours or until pork is tender and fully cooked.

SERVES 4

#### Green Chile Cheddar Cheese Soup

- 4 large baking potatoes
- 1 small onion, chopped
- 4 cans chicken broth
  - (about 7 cups total)
- 1 tablespoon salt
- 1 cup milk, cream or half-and-half
- 1 can chopped green chiles (4 ounces)
- 1 cup shredded cheddar cheese, plus more for garnish
- Ground black pepper

Bacon, cooked and crumbled (optional) Sour cream (optional) Chopped green onion (optional)

1. Peel potatoes and chop into medium dice. Place potato and onion in slow cooker and add chicken broth to cover, reserving remaining broth. You may substitute water and 4 chicken bouillon cubes. Add salt.

2. Cover and bring to a boil on high, then lower heat and simmer 30 minutes or until potatoes are just tender. Remove half the potatoes to a colander or bowl. Mash remaining potatoes in cooking broth. Return reserved potatoes to cooker and add milk, green chiles and cheese.

**3.** Let simmer 30–45 additional minutes. Add more salt and pepper to taste. If soup is too thick, add extra chicken broth.

**4.** Serve with extra shredded cheese, crumbled bacon, sour cream and sliced green onion on top, if desired.

SERVES 4



# **Cool Off Your Winter Energy Bill**

AFTER THE EXPENSES of the holiday season-gifts, meals and travelmoney might be a little tight, not leaving much for home energy efficiency upgrades. Does that mean you're powerless to lower your electric bill?

Not at all. Keep your energy bill cool this winter with these tips and tricks.

Drape delivery. Are you using your curtains to capture heat? Make sure drapes and shades are open to catch free solar heat during the day. Close them at night to keep the heat inside.

Set but don't forget. Set your thermostat to 68 degrees (or lower if you can) and always lower it a few more degrees when you're away from home.

Got tape? Though not as durable as foam, rubber or vinyl, you can use nonporous tape (first aid cloth tape, for example) to keep cold air from drifting into your home. Tape is good for blocking corners and irregular cracks and can be used at the top and bottom of a window sash, door frames, attic hatches and inoperable windows.

Fan it up. Run ceiling fans on low and in a clockwise rotation to move air up in winter. This keeps warm air circulating without cooling you.

Free vents. Your HVAC system will have to work twice as hard if your air registers and vents are blocked by rugs, furniture or drapes. Keep them clear to allow air to flow freely.

Garage drain. Leave your garage door down. A warmer garage in winter saves energy.

Rug relief. Have a spare rug? Use it to cover bare floors for added insulation.

Cool food. Don't make your fridge work too hard. Clean the coils yearly, set the temperature to 34-37 degrees and set the freezer to 0-5 degrees. Keep the freezer full; frozen food helps your freezer stay cool. When cooking, keep lids on pots, and let hot food cool off before placing it in the refrigerator.

Hot savings. Heating water accounts for 18% of a typical home's energy use. Set your water heater temperature no higher than 120 degrees. For households with only one or two members, 115 works.

Remember: Don't pay for what you don't use. When you're not watching TV or using lights, computers and other electronics, turn them off. Lower your room temperatures a bit and wear a sweater to stay warm, or place an extra blanket on the bed at night.

# Keep Warm a Cheaper Way

BEFORE YOU CRANK UP the thermostat on an especially chilly day this winter, first try a method that won't increase your electric bill.

Here are four practical alternatives to avoid sending your energy bills through the roof this winter.

Dress in layers. Pull a T-shirt on and layer a sweater over it. Choose fleecelined sweatpants for lounging around the house.

Keep your feet warm. Did you know heat escapes your body through your feet and hands? So never walk around barefoot indoors during the winter, even if you have wall-to-wall carpeting. Wear thick socks with your slippers.

### Put an electric blanket on your bed

before you crawl into it, and the sheets and blankets will be toasty warm. Turn the electric blanket off before you fall asleep, or invest in one that will turn off automatically.

Move around. You'll be colder if you sit still all day than if you're active. Use chilly days to clean the house, exercise or play with the kids. The more you move, the warmer you'll feel.





# 6 Tips for Winter Safety

IT'S NO SURPRISE that winter months bring increased fire risks and electrical safety hazards. When cold weather strikes, consumers use more devices and appliances, like space heaters, electric blankets and portable generators.

The National Fire Protection Association estimates that 30,740 home fires occur each year in the U.S. due to electrical failure or malfunction. These fires result in 390 deaths, 1,090 injuries and \$1.4 billion in property damage annually. This winter, safeguard your loved ones and your home with these electrical safety tips.

**Don't overload electrical outlets.** Overloaded outlets are a major cause of residential fires. Avoid using extension cords or multi-outlet converters for appliances—they should be plugged directly into a wall outlet. If you're relying heavily on extension cords in general, you may need additional outlets to address your needs. Contact a qualified electrician.

**Never leave space heaters unattended.** If you're using a space heater, turn it off before leaving the room. Make sure heaters are at least 3 feet away from flammable items. Also note that space heaters take a major toll on your energy bills. If you're using them throughout your home, it may be time to upgrade your home heating system.

**Inspect heating pads and electric blankets.** These items cause hundreds of fires every year. Electric blankets more than 10 years old are especially risky. Inspect your electric blankets and heating pads: Look for dark, charred or frayed spots, and make sure the electrical cord isn't damaged. Don't place any

items on top of a heating pad or electric blanket, and never fold them when in use.

**Use portable generators safely.** Never connect a generator to your home's electrical system. Plug appliances directly into the outlet provided on the generator. Start the generator first, before you plug in appliances. Run it in a well-ventilated area outside your home. The carbon monoxide it generates has no odor and is deadly, so keep generators well away from your garage, doors, windows and vents.

**Make sure to test your CO detectors regularly.** CO is a silent, odorless gas that can be produced by malfunctioning heating systems and generators. Carbon monoxide poisoning is more prevalent during the winter months. If you don't have a CO detector in your home, consider adding one as soon as possible. It could save lives.

**Watch for downed power lines.** High winds and heavy ice can break tree branches, which can fall on power lines. This can lead to power outages and house fires. If you see a downed line, stay at least 30 feet away. Call 911 immediately and report the situation.

If you have trees on your property, you can help avoid downed power lines by regularly trimming back the branches. You'll be protecting your roof at the same time. Look specifically for damaged, rotting limbs hanging near the house or power lines. ■

# Renting? You Can Still Lower Your Energy Bill

**REDUCING ELECTRICITY USE** as a renter may seem tough when you have little control over the biggest energy users in your place, like your heating and cooling system, refrigerator, and dishwasher.

But there's still plenty you can do to lower your energy bill without making permanent—or unapproved—changes. Follow these tips to reduce energy use in your rented space:

If your home has an individual water heater, call your landlord or property manager and ask to have the temperature lowered to 120 degrees. Most water heaters are set at a default temperature of 140 degrees—which can be hot enough to scald your skin. The lower setting will still be hot enough to keep your showers steamy.

Look for an Energy Star-qualified window air conditioner if you're responsible for purchasing it. An Energy Star unit uses about 10% less energy. In the winter, cover window AC units with tight-fitting sleeves to prevent the heat from escaping, or remove the units.


While blinds offer privacy, hanging heavier curtains can help reduce the chill in a room. To go one step further, tape clear plastic sheeting around window frames to help insulate older, single-pane windows.

Install sink aerators on all faucets. They're inexpensive and nonpermanent but can significantly reduce your hot water use while offering the same water pressure.

Replace incandescent light bulbs with more efficient LEDs. They use far less energy than incandescents, and last up to 10 years—so you can take them with you when you move.

If the windows and doors are drafty, ask your landlord about installing weatherstripping to seal off cracks. It's an easy do-it-yourself task and inexpensive, too—so even if your landlord won't cover the cost, it's worth it to pay for it yourself to reduce your heating bills and increase the comfort of your home.





# MARK YOUR CALENDAR

Law Enforcement Appreciation Day Thursday, January 9

National Cut Your Energy Costs Day Friday, January 10

Martin Luther King Jr. Day Monday, January 20

**National Compliment Day** Friday, January 24

National Hot Chocolate Day Friday, January 31











Fayette Electric Cooperative welcomed members and guests to an open house event showcasing its new headquarters November 1, 2024. Visitors were greeted by FEC directors and staff in the lobby before being taken on guided tours of the facility, offered every 30 minutes.

Doug Lambert, general manager, and Tracy Denton, marketing and training manager, provided an introductory overview, which was followed by insights from key staff in each department along the tour route.

Attendees enjoyed refreshments, including kolache, cookies and beverages, as well as FEC-branded giveaways. The event also featured two door prize drawings.

#### Texas Co-op Power Cookbook Winners

Larry Jackson, La Grange Caroline Mazoch, La Grange Brenda C. Spence, La Grange Stella Villalovoz, Fayetteville

#### \$50 Energy Bill Credit Winners

Wiley W. Boehnke, Flatonia Dennis J. Crum, Round Top Norma Ann Euton, Round Top George Kana Jr., La Grange David A. Zbranek, La Grange

The event was a memorable day for Fayette EC, allowing members and guests to experience the new headquarters firsthand and gain a deeper understanding of the co-op's operations and dedication to serving its community.



High school students: A new year means new adventures! Don't miss out on a chance for an all-expenses-paid summer trip, the opportunity to make lifelong friends, and a hands-on leadership experience. Apply NOW for Youth Tour!

For more information, visit fayette.coop/youth-tour. The January 17 deadline is fast-approaching.

Start your adventure at TexasYouthTour.com



Apply for our Academic or Trade School Scholarships by visiting fayette.coop/scholarships. Contact Tracy Denton at (979) 968-3181 or tracya@fayette.coop for questions.

Deadline: April 1, 2025










E-news Fast and Direct

Bign up now TexasCoopPower.com/join



# Striking It Big

War vet Frank Saucier left behind a big-league career to chase oil

BY ANNE R. KEENE • ILLUSTRATION BY ERIC KITTELBERGER

IMAGINE GIVING UP a promising baseball career to become a landman and wildcatter in the oil business. That's what Francis "Frank" Saucier did when he saw more potential in oil than baseball.

At 98, the Amarilloan and former outfielder for the St. Louis Browns (now the Baltimore Orioles) has seen almost a century of booms and busts and war and peace.

Saucier was born in 1926 on a Missouri farm, educated in a one-room schoolhouse and carried water to wheat field workers for 25 cents a day at age 6. By 10, the youngest of six children founded a fur-trapping enterprise with a Remington rifle, earning money for used books.

As a teen, Saucier heard about the attack on Pearl Harbor as he and his cousin

walked home from a movie. "A Model T pulled up with folks who shared the news. I had no idea where Pearl Harbor was," he says with a soft-spoken West Texas drawl in a recent interview at his home, where he displays baseballs signed by Hall of Famers Satchel Paige and Rogers Hornsby. "My family did not own a radio, so I raced home to tell them about the bombing."

The day after his 17th birthday, Saucier enlisted in the Navy, where he enrolled in the V-12 officer training program at Westminster College in Fulton, Missouri. As an apprentice seaman, Saucier says, "My rank was so low I could crawl under a rattlesnake's belly under a wagon wheel with a stovepipe hat on."

Saucier served on an amphibious

# FOOTNOTES IN TEXAS HISTORY

warfare commando team—a forerunner to the Navy SEALs. "President Truman dropped the first atomic bomb when we were about 1,000 miles from Japan," he says. "Though there was no alcohol on board the ship, we had a big party and thought, 'By golly, we made it.'"

Strong farm-boy wrists from swinging an axe and milking cows had helped make Saucier a star hitter in college. After the war, he signed a minor-league contract, won three batting titles and was named player of the year in 1950 by *The Sporting News*.

Still, fame never stopped Saucier from taking offseason roustabout jobs in the oil fields, where he invested his baseball earnings to drill for crude, which was then selling for about \$3 a barrel.

He signed with the Browns in 1951, realizing a childhood dream conjured on the wooden grandstand at Sportsman's Park in St. Louis. He played with or against Ted Williams, Yogi Berra, Minnie Miñoso and Paige along with Texans Dr. Bobby Brown and Eddie Robinson.

But Saucier is most remembered for a wacky public relations stunt engineered by Browns owner Bill Veeck, who brought in 3-foot-7-inch Eddie Gaedel to pinch-hit for Saucier during a game.

In 1952, Saucier was at spring training when he was called back to active duty during the Korean War. He'd already been dealing with chronic problems with his throwing arm, and after his discharge in 1954, he took a job as a district landman for Humble Oil Co. in Tyler.

Saucier never attended another majorleague game. He worked in the oil and finance business until he was 85.

Regrets? No way.

"Baseball opened a lot of doors for me," he says. "I just happened to be in the right place at the right time." ●

# Hearty Soups

Enticing ingredients and easy options have you set for the coldest of days

#### BY VIANNEY RODRIGUEZ, FOOD EDITOR

Pozole verde is one of my favorite soups to make when feeding a crowd. Pozole is a traditional Mexican soup that can be made with chicken or pork. (*Verde* means green.) It's the absolute perfect bowl to enjoy all winter! It comes together quickly and is even tastier the next day for lunch.



# Pozole Verde

## SOUP

- 1 pound tomatillos, husks removed, rinsed
- 1 large onion, halved
- 1 jalapeño pepper, halved, seeds removed for less spice
- 2 cloves garlic
- 1 tablespoon dried oregano
- 10 cups water, divided use
- 1 teaspoon kosher salt, or more to taste
- 2 teaspoons ground black pepper, or more to taste
- 1 bunch fresh cilantro, coarsely chopped
- 4 pounds boneless, skinless chicken breasts
- 2 cans white hominy (15 ounces each), drained and rinsed Lime wedges, for serving

Salsa, for serving

FRIED TORTILLA STRIPS

6 corn tortillas ¼ cup vegetable oil 1 teaspoon salt

**1.** SOUP Add tomatillos, onion, jalapeño, garlic, oregano, 4 cups water, salt and pepper to a large pot. Bring to a boil, reduce heat, cover and simmer 15 minutes.

2. Using a large slotted spoon, remove tomatillos, onion, jalapeño and garlic from the broth and add to a blender with 1 cup of the cooking water and cilantro. Start blender on low, then work up to high until ingredients are smooth. Taste and add salt as needed.

**3.** Add blended sauce, chicken and the remaining 6 cups water to a large pot. Bring to a boil, reduce heat, cover and simmer 30–45 minutes or until chicken is fork-tender. Remove from pot and shred.

**4.** Add shredded chicken and hominy to the pot. Simmer 15 minutes. Taste and adjust seasoning.

**5.** FRIED TORTILLA STRIPS Slice tortillas into 1/2-inch strips. Heat oil in a skillet over medium-high heat. Add tortilla strips in batches, stirring often, and fry until crispy and lightly browned. Remove from oil, place on a paper towel-lined plate and sprinkle with salt.

**6.** Serve soup hot with tortilla strips, lime wedges and salsa.

SERVES 6

Follow Vianney Rodriguez as she cooks in Cocina Gris at sweetlifebake.com, where she features a recipe for Creamy Cauliflower Hominy Soup.



## Nonna's Quick Pasta Soup Maria Mears Deep east texas ec

This is an easy dinner option that can be ready in under 30 minutes. It features orzo, a tiny, rice-shaped pasta that absorbs the flavors of the broth beautifully. It's a versatile dish that can be customized by adding your favorite vegetables, herbs and protein, like chicken or beans.

- 5 tablespoons (% stick) butter
- 5 cloves garlic, minced
- 4 cups chicken broth
- 1¼ cups orzo
- 1/2 cup finely grated Parmesan cheese, divided use
- 2 teaspoons salt, or more to taste
- 1 teaspoon ground black pepper, or more to taste

Fresh parsley, minced (optional)

**1.** Melt butter in a 2-quart saucepan over medium heat. Add garlic and sauté 1 minute, stirring often to avoid browning.

2. Pour in chicken broth and orzo and stir to combine. Bring to a boil, then reduce heat to medium and simmer. Cook orzo according to package directions, stirring occasionally, until al dente.

**3.** Remove from heat and stir in half the Parmesan cheese. Add salt and pepper.

**4.** Ladle into bowls and top with remaining Parmesan cheese and parsley.

SERVES 4



#### \$500 WINNER

Shrimp Chowder AMY BARILE MIDSOUTH EC

Barile's chowder is a comforting and flavorful dish that combines the sweetness of corn with the rich, savory taste of shrimp. It's an easy-to-make, satisfying meal that feels indulgent yet light, making it an ideal choice for weeknight dinners or cozy gatherings.

- 6 slices fully cooked bacon, diced, reserving 1 tablespoon fat
- 1 tablespoon (1/8 stick) butter
- 3 stalks celery, diced
- 1 small yellow onion, diced
- 4 cloves garlic, minced
- 1 teaspoon salt, or more to taste
- 1 teaspoon ground black pepper, or more to taste
- 2 tablespoons flour
- 21/2 cups milk

1 can whole kernel corn (15 ounces) 1 can cream-style corn (14.75 ounces) ½ teaspoon cayenne pepper 1 pound shrimp, peeled and deveined ⅓ cup half-and-half Green onions, minced, for serving

 Add bacon fat, butter, celery and onion to a Dutch oven or large, deep saucepan.
 Cook over medium heat, stirring often, until tender, about 4 minutes. Add garlic, salt and pepper and cook an additional 30 seconds.

2. Sprinkle flour over the vegetable mixture. Stir to coat and allow to cook about a minute more. Slowly add milk to the mixture, stirring to eliminate any lumps.

Add both cans of corn and cayenne.
 Let cook until slightly thickened, about 5 minutes.

**4.** Add shrimp and cook about 3 minutes. Stir in half-and-half.

**5.** Remove from heat, taste and add salt and pepper if desired.

**6.** Serve warm, topped with bacon and green onions.

SERVES 6

# 健 \$500 Recipe Contest

SUMMER PASTAS DUE JANUARY 10 It's time to put your garden's fresh vegetables and herbs to good use. Send us your best summer pasta recipe, and our favorite will win \$500. Enter by January 10. UPCOMING: MAKE IT SPICY DUE FEBRUARY 10



CONTINUED ON PAGE 28 >

# Chicken and White Bean Soup

JENNY HARTSFIELD BRYAN TEXAS UTILITIES

Hartsfield's soup is another great recipe for a busy week, delivering the rich, slow-cooked flavors of an all-day soup in a fraction of the time. White beans pair with green chiles to complement perfectly poached chicken. Serve with a crusty bread or tortilla chips—so scrumptious.

- 4 boneless, skinless chicken breasts
- 7 cups water
- 2 teaspoons salt
- 1 dried bay leaf
- 1 tablespoon olive oil
- 1 tablespoon (1/8 stick) butter
- 2 medium onions, diced
- 2 cloves garlic, minced
- 2 teaspoons ground cumin
- 1½ teaspoons dried oregano
- 1 teaspoon cayenne pepper



- 4 cans white beans (15 ounces each), undrained
- 2 cans mild chopped green chiles (4 ounces each)
- 8 cups grated Monterey Jack cheese
- Sour cream, for serving
- Tortilla chips, for serving

**1.** Add chicken, water, salt and bay leaf to a Dutch oven or large saucepan and cook over medium heat. Bring to a boil, reduce heat and cover. Simmer until chicken is fork-tender, 15–20 minutes.

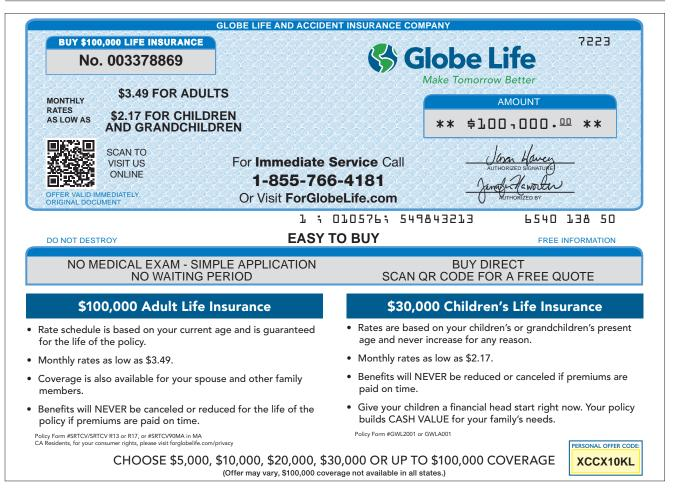
**2.** Remove chicken and shred, reserving broth.

**3.** In another Dutch oven or large saucepan, add olive oil, butter and onions and cook over medium heat 15 minutes, stirring often.

4. Stir in garlic, cumin, oregano and cayenne and cook an additional 2 minutes. Add white beans, green chiles, shredded chicken and reserved broth. Bring to a boil, then reduce heat and simmer 10 minutes.

**5.** When ready to serve, stir in cheese. Serve hot with sour cream and tortilla chips.

SERVES 10





# BATH REMODEL **YOUR DREAM BATHROOM**

4pm TONIGHT



# Waiving All Installation Costs<sup>\*</sup> PLUS NO Interest NO Payments for up to 1 Year<sup>\*</sup>

If paid in full by end of 12 months.

Fall in love with your bathroom without breaking your budget.

Fits existing space

Certified installers

လြို့ Amazing style selection

Safety features available

\*With purchase and installation of any complete bath/shower system from participating third-party Jacuzzi Bath Remodel dealer in your area ("Dealer"). Offer and options will vary by Dealer/location. Not combinable with other offers. Add'l terms apply. Subject to change. Some installs may take longer than one day. Expires 3/30/25.

<sup>1</sup>Financing offer available through third-party lenders under terms of applicable loan program. No interest for 12 months if paid in full within 12 months. Interest will be charged to you from purchase date if purchase balance is not paid in full within 12 months. Subject to credit approval—not all buyers will qualify. Add'l terms apply. See or call Dealer for details.





## HIT THE ROAD



# **Nuts About Pecans**

After Missourians built the world's biggest, Seguin rallied to reclaim the crown

BY CHET GARNER

HERE IN TEXAS, we like to have the biggest of everything, whether it's boots, burgers or bulls. So I wasn't surprised to learn that we even claim the original world's biggest pecan, proudly displayed on the lawn of the Guadalupe County Courthouse in Seguin, about 35 miles east of San Antonio. I decided it was a story (and a nut) I needed to crack for myself.

Seguin has a population of about 35,000 and boasts a lively downtown shaded by towering pecan trees. It's appropriate considering pecans are one of the town's most valuable resources and grow plentifully along the Guadalupe River.

So after filling my belly at Burnt Bean Co. with a platter of Tex-Mex barbecue, it was time to fill my head with nutty facts.

I crossed the street and found the original giant pecan in all its glory in front of the courthouse. While not technically a real pecan, this concrete rendition was placed here in 1962 and measures more than 5 feet long and  $2\frac{1}{2}$  feet wide. It was impressive for sure but not as dramatic as the battle it spawned.

Twenty years later, in 1982, farmers in Brunswick, Missouri, claimed the title with a 12-foot pecan that weighed over 12,000 pounds. In 2002, Seguin native John Pape set out to make a bigger one but didn't know about the one in Missouri's pecan capital, and so his 11-foot pecan on wheels never wore the crown. But in 2010, the city of Seguin banded together and crafted a 16-foot pecan that brought the title securely back where it belongs.

The current king of pecans is polished up and ready for photos just outside the Pecan Museum of Texas in Seguin. Everything is bigger in Texas, even if it takes a few years. ●

ABOVE A rather large nut. Oh, and that's Chet perched upon it.

Watch the video on our website and see all his Texplorations on *The Daytripper* on PBS.



# Know Before You Go

Call ahead or check an event's website for scheduling details, and check our website for many more upcoming events.

# JANUARY

La Grange Dale Watson, (979) 968-9944, thebugleboy.org

Elgin [10–11] Bastrop County Junior Livestock Show, bastrop.agrilife.org/bcjls

Corsicana Mimosas at the Market, (903) 654-4852, face book.com/corsicanamainstreet

Monahans Resolution Run, (432) 943-2187, monahans.org

Amarillo [17–18] Beautiful Blue Danube, (806) 376-8782, amarillosymphony.org

Galveston [17–18] Yaga's Chili Quest & Beer Fest, (409) 770-0999, yagaschiliquest.com

3

**Copperas Cove Polar Bear Plunge 5K,** (254) 542-2719, copperascovetx.gov

Fredericksburg Book Festival, (830) 997-6513, fredericksburg bookfestival.org

Garland MLK Parade & March, (972) 381-5044, garlandtxnaacp.org

Granbury Goosebump Jump, (817) 573-5548, visitgranbury.com

Johnson City Snow Day 2025: Frosty Fun Fest, (844) 263-6405, sciencemill.org

Fredericksburg [18–19] Hill Country Gem & Mineral Show, (325) 248-1067, visitfredericks burgtx.com

Kerrville [18–19, 25–26, Feb. 1–2] Renaissance Festival, (214) 632-5766, kerrvillerenfest.com

Fort Worth The Music of Sam Cooke, (817) 212-4280, basshall.com Port Arthur MLK Brunch, (409) 543-3727, visitportarthurtx.com Tyler Ain't Too Proud: The Life and Times of the Temptations, (903) 566-7424, cowancenter.org Abilene [23–25] Texas Shuffle Showdown, (325) 695-4713, skatinplaceabilene.com Crockett Shenandoah, (936) 544-4276, pwfaa.org Tyler [24-26] Gem and Mineral Show, etgms.org 25 **Brenham Simon Theatre** 100th Birthday Celebration, (979) 337-7240, thebarnhillcenter.com Burnet Chuck Wagon Chow Down, hisl.org Bastrop [31-Feb. 1] Mardi Gras, (512) 332-8984, bastroptxmardigras.com =bruary **Horseshoe Bay Boots** 

and BBQ, (325) 388-3440, highlandlakescasa.com

Kerrville ARTrageous, (830) 896-9393, caillouxperformingarts.com

# 健 Submit Your Event

We pick events for the magazine directly from TexasCoopPower.com. Submit your April event by February 1, and it just might be featured in this calendar.

# WILDFIRE PREPAREDNESS BEGINS WITH YOU

Have your "Go Kit" packed and ready.

Create defensible space around your home.

Identify two evacuation routes incase one becomes compromised.

Communicate with local officials and learn how they will send emergency notifications.





tfsweb.tamu.edu/PreventWildfire

# Bank C.D.'s Due? CALL US NOW

I-OUU-JJJ-4J4U TOLL-FREE www.mattsonfinancialservices.com

BLAKE MATTSON, CFP<sup>TM</sup> Signal Sociations, Inc., 5400 Bosque, 4th Flour, Waso, TX 75710 Serving Customers All Over Texas

All C.D.'s are insured to \$250,000 per motivation by the F.D.I.C. All C.D.'s are subject to availability. Securities offered thru. Signal Securities, Ioc., Momber FINIA/SIDC 700 Thruckmonton, Pt. Worth, TX 70102, (817) 977-4256.





Latin America Tours	Days	Price
Costa Rica	8	\$1195
Panama	8	1395
Colombia	10	1595
Guatemala	8	1195
Belize with Tikal	10	1795
Dominican Republic	7	1195
Mexico Riviera Maya	8	1295
Mexico Colonial Cities	8	1195
Mexico Ancient Civilizations	s 9	1495
Mexico Copper Canyon Tra	ain 8	1695
USA & Canada Tours		
Grand Canyon, Bryce & Zic	n 8	TBA
Mt Rushmore & Yellowston	e 9	TBA
New England Summer & Fa	all 8	TBA
Nova Scotia & Maritimes	9	TBA
Canadian Rockies & Glacie	r 9	TBA
Scan Now for Costa Rica 8-Day Tour \$1195		

THE #1 IN VALUE FULLY GUIDED TOURS SINCE 1952



# **Blade Stunner**

Beautifully made, magnificent to look at, this knife is a work of art at only \$99

t's not often you happen upon a blade smith who has gem cutting skills. But finding needles in haystacks is what we do best, so when we saw this master craftsman's handiwork, we made certain to procure some of these Southwestern masterpieces to complete our collection.

The stainless steel blade, bolster and pommel are exquisitely etched and would have looked great with a less ambitious handle. But the results of overachieving are stunning here. The turquoise-blue colored handle is ablaze with assorted stones like jasper, marble, sunstone, and coral that have been hand cut and inlaid in a Southwestern motif.

But we don't stop there. While supplies last, we'll include a pair of \$99, 8x21 power compact binoculars and a genuine leather sheath FREE when you purchase the Sedona Knife.

"I am a knife collector and the SEDONA LOOKS GREAT IN MY COLLECTION." – William B.

Whether you collect blades, interesting stones, or are a lover of the great American Southwest, come be a part of the largest community of knife enthusiasts in the nation with Stauer.

Your satisfaction is 100% guaranteed. Feel the knife in your hands, wear it on your hip, inspect the impeccable craftsmanship of the Sedona Knife. If you don't feel like we cut you a fair deal, send it back within 30 days for a complete refund of the item price.

Limited Reserves. You could pay nearly \$1,900 for a steel, fixed blade knife with a gemstone handle, but why would you when you can enjoy the superb craftsmanship of the Sedona Knife for only \$99. Don't let this beauty slip through your fingers. Call today!

# Sedona Knife \$179\* Offer Code Price Only \$99 + S&P Save \$80

1-800-333-2045

Your Insider Offer Code: SEK255-03

Rating of A+

You must use the insider offer code to get our special price.

14091 Southcross Drive W., Dept. SEK255-03

Burnsville, Minnesota 55337 www.stauer.com

\*Discount is only for customers who use the offer code versus the listed original Stauer.com price.

Stauer **Impossible** Price ONLY

FREF

Binoculars

EXCLUSIVE

Stauer<sup>®</sup> 8x21

Compact

Binoculars

-a **\$99 value-**

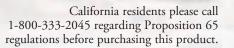
with purchase of

the Sedona Knife

Knife Specifications

5" etched stainless steel blade; 9-1/2" overall length Turquoise-colored handle with accent stones including coral, marble, sandstone, tiger's eye, jasper and sunstone

BONUS! Call today and you'll also receive this heavy duty sheath!



#### Stauer AFFORD THE EXTRAORDINARY<sup>®</sup>

# Parks

Set down your walking stick and rest a moment. Take in the natural majesty of the park around you. Bird watching, hiking, camping and more—there's something out here for every Texan with an itch to explore.

CURATED BY GRACE FULTZ



1 THERESA MCKEE FANNIN EC A golden sunset with a kayaker paddling across Lake Ray Roberts.

2 PEGGY BRYANT PEDERNALES EC Davis Mountains State Park.

3 CHARLES BAXTER COSERV A great blue heron in Caddo Lake State Park.

4 MIKE PRESTIGIACOMO BARTLETT EC "Where is the Hole-in-the-Wall Gang?"



# **Upcoming Contests**

DUE JAN 10 Patterns DUE FEB 10 Family Vacation DUE MAR 10 Catch of the Day



Enter online at TexasCoopPower.com/contests.

**ICP** See Focus on Texas on our website for many more Parks photos from readers.







# Miles of Memories

A North Carolina transplant was shaped by the state she longs for

BY LAUREN SENA ILLUSTRATION BY CHANELLE NIBBELINK THERE'S A LINE in the song *Miles and Miles of Texas* popularized by Asleep at the Wheel that goes something like this: I looked into her deep blue (or brown) eyes, and this is what I saw: I saw miles and miles of Texas.

As someone who grew up listening to this song, I have always claimed that this is the greatest compliment I could get, but lately I've started to think more about that.

If that's what you see when you look into my eyes, then you're seeing all of me.

You're seeing my favorite places: the Lady Bird Johnson Wildflower Center in Austin, hiking trails in Bastrop State Park, Naegelin's Bakery in New Braunfels and the house of my adoptive grandparents, where I learned to make fried chicken and where my brother went hunting for the first time. You're seeing where I am the happiest: my dance studio in San Marcos; our local pool, where I spent half my summers; the Cabela's by the water tower in Buda that I used to beg my parents to take me to when I was about 5.

You're seeing my home: the kitchen where we made cookies with our mom and where she danced with me before bed. You're seeing the old mulberry tree down the street where we would stuff our faces with berries every summer and the backyard where my brother and I played every day.

You're seeing what makes me me. But I have been criticized for saying I'm from Texas because I have lived more of my life outside of Texas at this point.

That always stings a bit. Because they weren't there when my dad got off the phone with his boss and told us that we were being transferred. They don't know how it felt when I was being torn away from everything I knew and loved—my miles and miles of Texas.

And now I come back every chance I get.

The memories I made in Texas I will cherish forever. The feeling of being home is something I will miss whenever I'm not in Texas.

The second I cross back over that border, I get the silliest grin on my face and my eyes shine just a little bit more just knowing I'm home again. I will forever refuse to call anywhere else home.

So if someone were to look into my eyes and see miles and miles of Texas, they would be seeing me in a way very few people do. They would be seeing me for exactly who I am. For what makes me *me* is Texas.



# The future of hearing aids has arrived

**NEW!** HORIZON IX HEARING AIDS

Alarming fact: More than 48 million Americans hear so poorly that their quality of life significantly suffers as a result.

The problem: Most wait too long to act, hoping their hearing will improve on its own. Sadly, it never does. But now, a game-changing device is making waves across the industry, and experts say it's the biggest breakthrough they've seen in over a decade.

# It's the new Horizon IX hearing aid.

Horizon IX is currently the bestselling device at renowned U.S. company, hear.com, developed by top audio engineers from Signia. Their goal was to combine the best possible speech clarity with a comfortable, invisible design using cutting-edge German technology. "It's a hearing aid people actually want to wear," says hear.com cofounder Dr. Marco Vietor. "It offers amazing speech clarity and smartphone connectivity in a virtually invisible design — and all that for a reasonable price!"



## What makes them so special?

It's one of the world's first hearing aids with dual processing. This is special because it's the first time engineers have been able to pack not one, but two state-of-the-art computer chips into a device this small. And with double the power comes double the clarity.

# What do Horizon IX hearing aids have to offer?

- Amazing Speech Clarity™ Effortlessly understand every word, thanks to dual-processing
- Bluetooth connectivity
  Stream music and phone calls directly
  to your hearing aids
- Rechargeable lithium-ion batteries
   28+ hours of battery life and a
   portable case for on-the-go charging
- Easy, comfortable fit All-day wearing comfort, easy to combine with glasses
- Free smartphone app Adjust settings for every listening situation easily via smartphone

This means that Horizon IX hearing aids offer all of the usual benefits of modern hearing aids with the added bonus of something completely new: they can process speech and background noise independently, then combine them for unparalleled, crystal clear sound.

## Where can I get Horizon IX?

As of December 2024, hear.com has partnered with over 1,200 specialists nationwide, ensuring Horizon IX devices are available across the U.S.

Now, you can join 425,000 Americans who are already enjoying effortless hearing with Horizon IX. Simply text "HEAR" to (786) 618-2573 or visit hear.com/tx to **check if you qualify for a 45-day no-risk trial**:

**START HERE!** 

TEXT

"HEAR"

то **(786) 618-2573** 

# Learcom

Visit hear.com/tx or send a text to check if you qualify for a 45-day no-risk trial.



<sup>1</sup>DETAILS OF OFFER: Offer expires 2/28/2025. Not valid with other offers or prior purchases. Buy one (1) window or entry/patio door, get one (1) window or entry/patio door 40% off, and 12 months no money down, no monthly payments, no interest when you purchase four (4) or more windows or entry/patio doors between 1/1/2025 and 2/28/2025. Ad% off windows and entry/patio doors are less than or equal to lowest cost window or entry/patio door interest when you purchase four (4) or more windows or entry/patio doors between 1/1/2025 and 2/28/2025. Ad% off windows and entry/patio doors are less than or equal to lowest cost window or entry/patio door interest when you purchase by 2/28/2025. Subject to credit approval. 12-month Promo Period, while no payments are due, interest accrues but is waived if the loan is paid in full before the Promo Period expires. Any unpaid balance owed after the Promo Period, plus accrued interest, will be paid in installants based on the terms discount(s), when you purchase by 2/28/2025. Subject to credit approval. 12-month Promo Period expires. Any unpaid balance owed after the Promo Period, plus accrued interest, saveral paties to comparison based on purchase by 2/28/2025. Subject to credit approval. Provide a service area. See your local Renewal by Andersen location for details. License unables are numbers and on partised. Plased on purchase for (4) plus parts and load account and operated. Plased on purchase of a single unit at list price. Available at participating locations are independently owned and operated. Plased on purchase parts parts and load after installation. It is available at participating locations are independently owned and operated. Plased on purchase parts and load account and the part of the parts and parts and parts. Plased on purchase and parts are also parts and parts. Plased on purchase and parts are also parts and parts an